Results of CCSD Sex Education Survey and Input January 2015



Sex Education Parent/Community Input Process - January 2015

Seven Parent/Community Input Sessions Conducted

Wednesday, November 5, 2014	Trustee Edwards	Durango HS, Las Vegas	89 attendees
Thursday, November 6, 2014	Trustee Garvey	Moapa Valley, Overton	214 attendees
Wednesday, November 12, 2014	Trustee Wright	Henderson Convention Center, Henderson	75 attendees
Wednesday, November 12, 2014	Trustee Tew	Cimarron-Memorial HS, Las Vegas	110 attendees
Monday, November 17, 2014	Trustee Cranor	Green Valley HS, Henderson	82 attendees
Tuesday, November 18, 2014	Trustee Young	Nevada Partners Center, North Las Vegas	41 attendees
Tuesday, November 18, 2014	Trustee Tew	Rancho HS, Las Vegas	118 attendees

Sex Education Parent/Community Input Process

Online survey made available on CCSD website

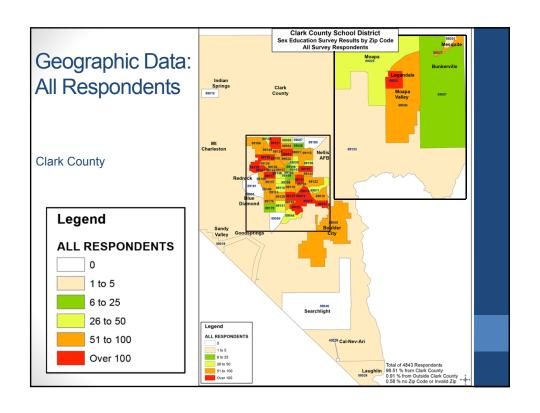
November 6, 2014, through December 11, 2014

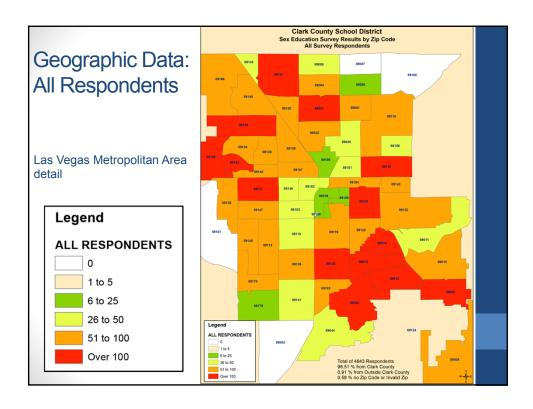
Sex Education Parent/Community Input Process

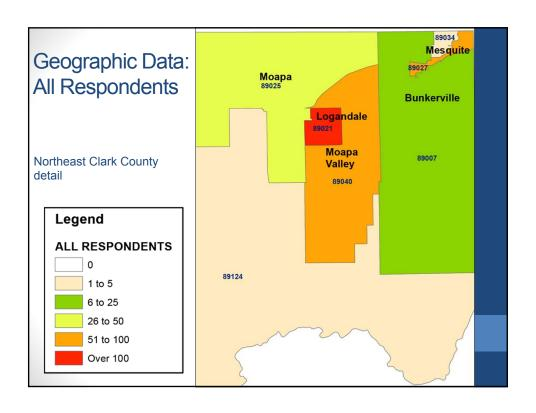
Survey results verified for accuracy by outside consultant and analyzed by CCSD

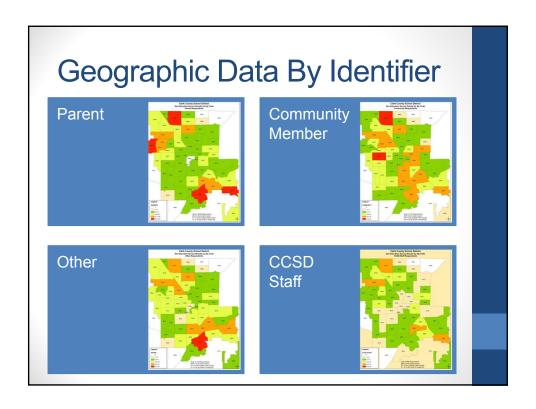
Dr. Keith Zvoch, University of Oregon

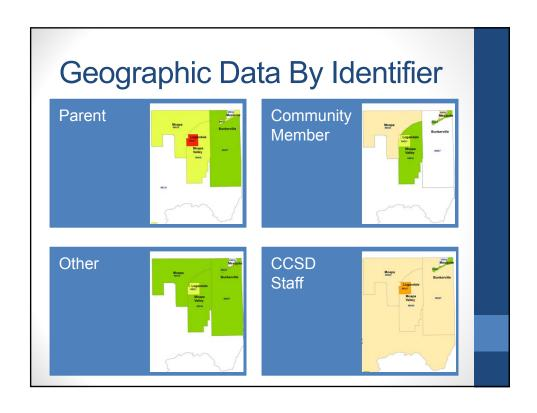
		Data				
Respondent Types	Paper		Online		Total	
	Count	Percent	Count	Percent	Count	Percent
Staff	11	4.8	356	7.7	367	7.6
Parent	96	41.9	1841	39.9	1937	40.0
Community Member (with no children attending CCSD)	46	20.1	963	20.9	1009	20.8
Other	33	14.4	901	19.5	934	19.3
Multiple Responses/Identities	20	8.7	463	10.0	483	10.0
Subtotal	206	90.0	4524	98.0	4730	97.7
Did Not Identify	23	10.0	90	2.0	113	2.3
Total	229		4614		4843	

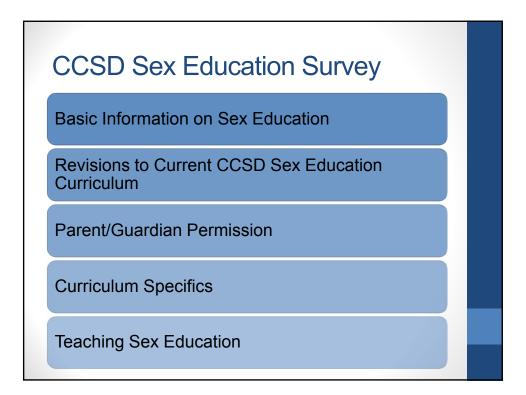









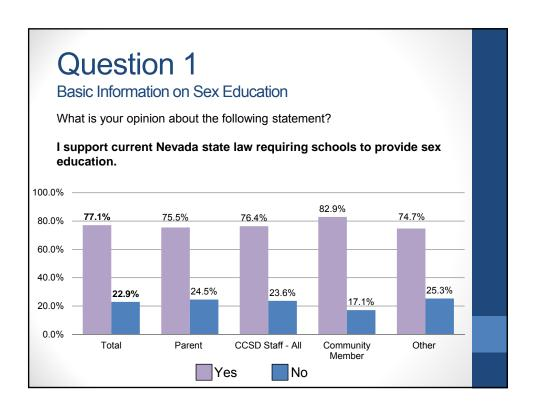


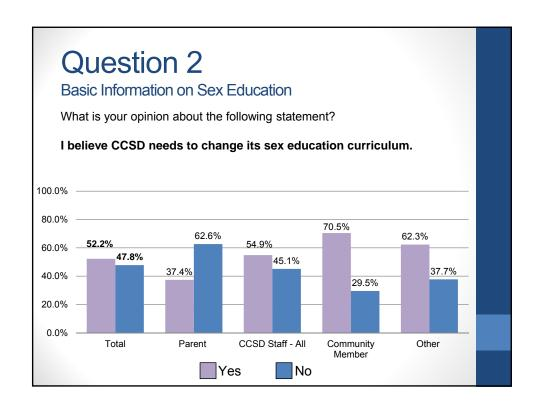


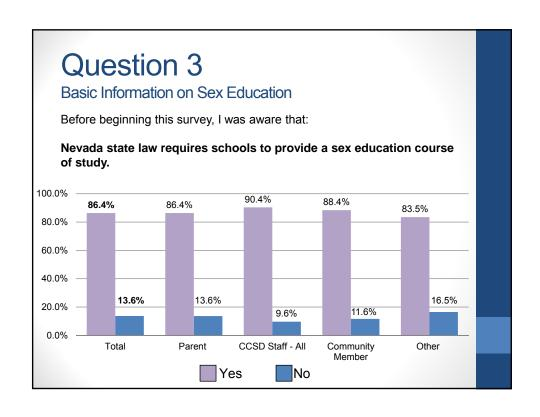


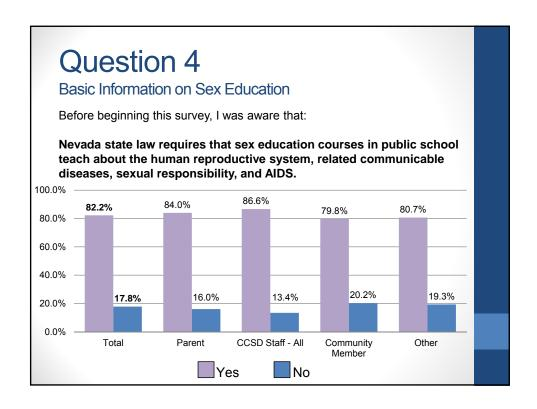
Section 1

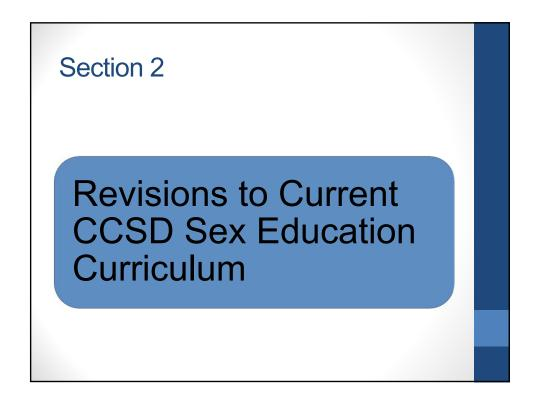
Basic Information on Sex Education

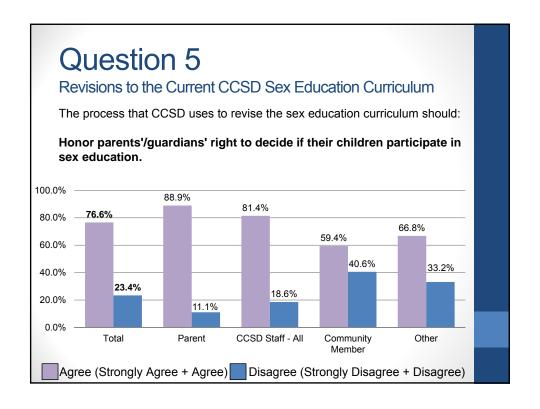


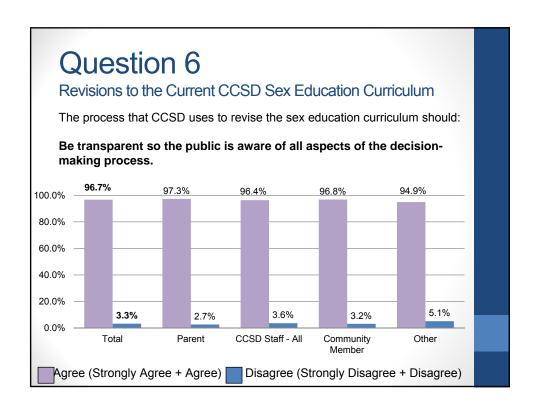


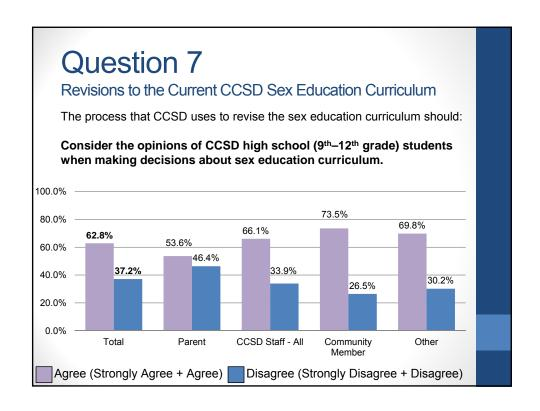


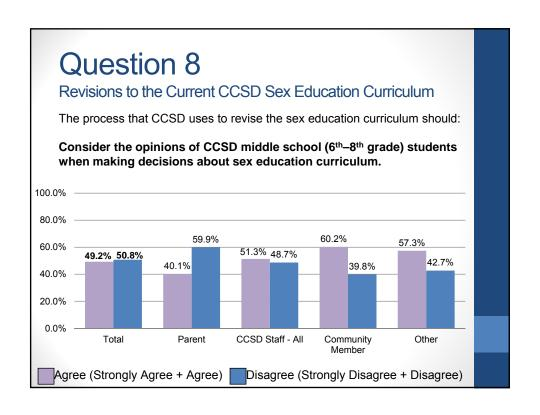


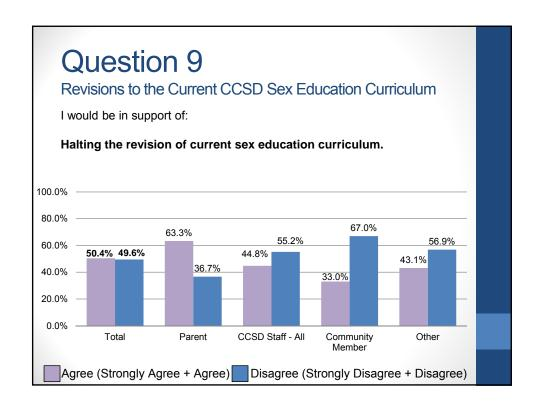


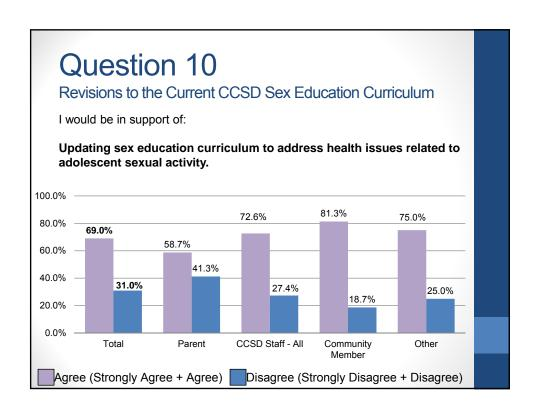


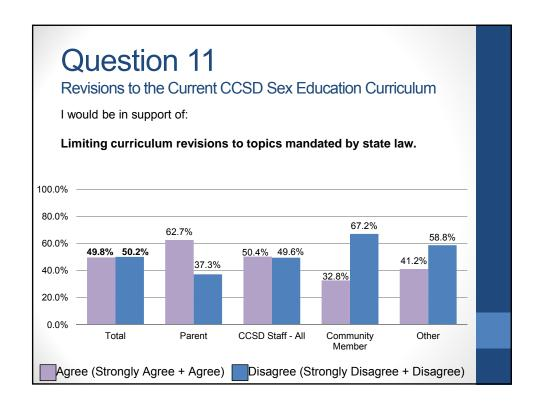


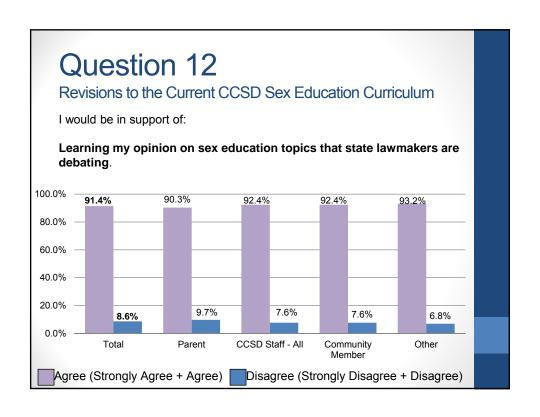


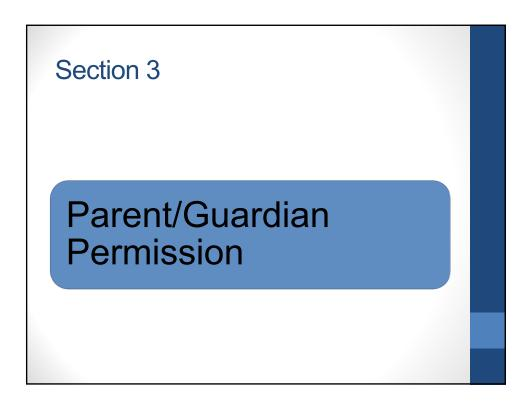


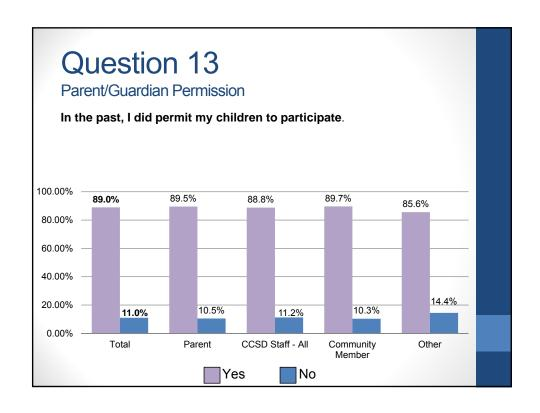


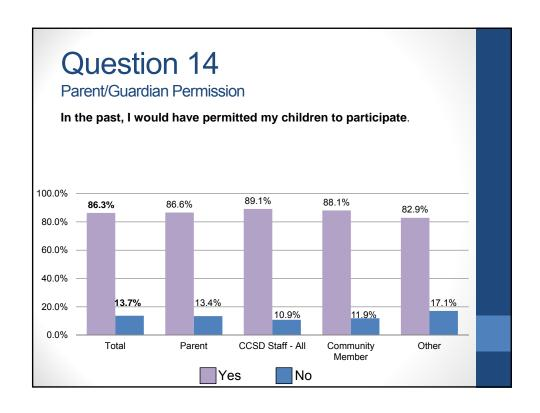


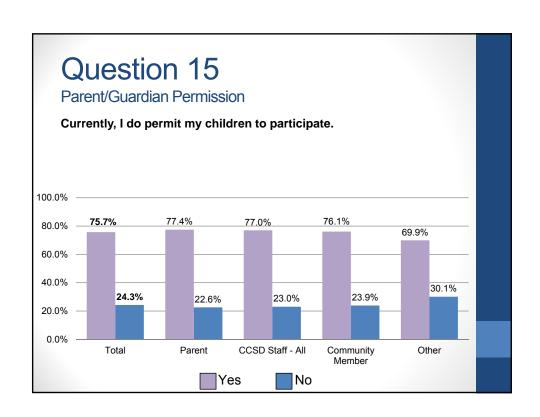


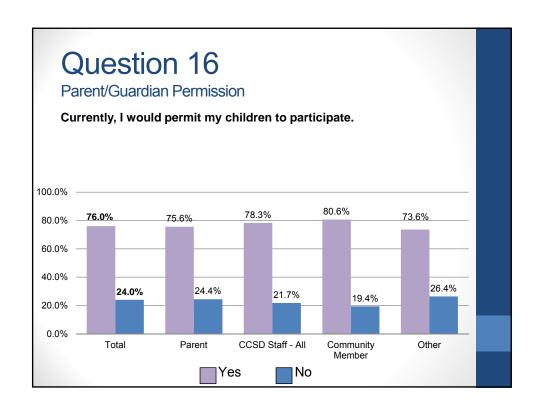


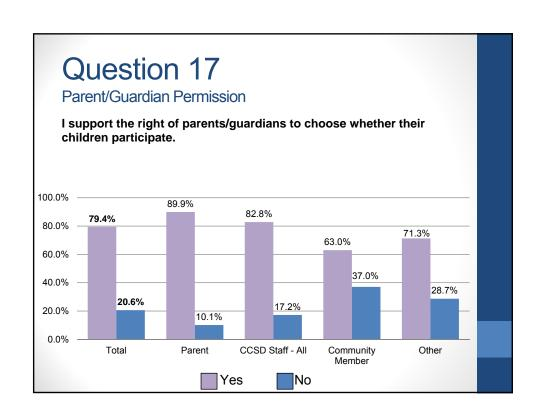


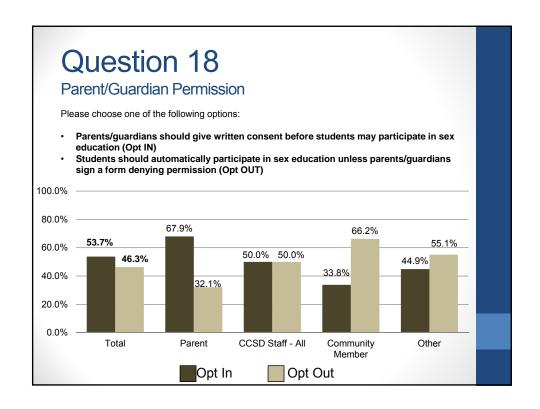


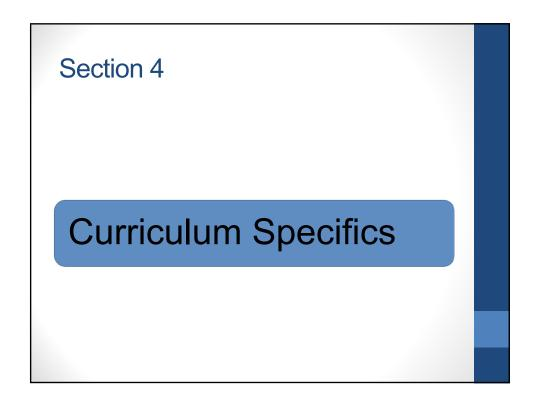


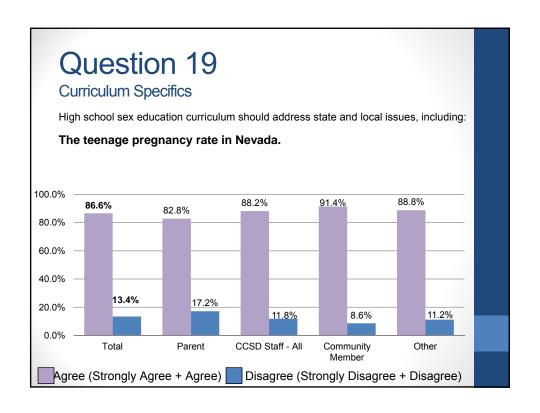


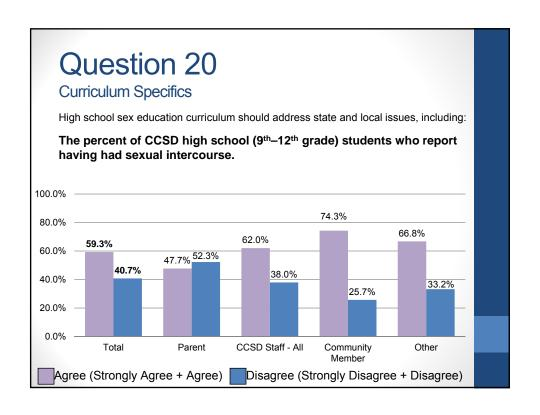


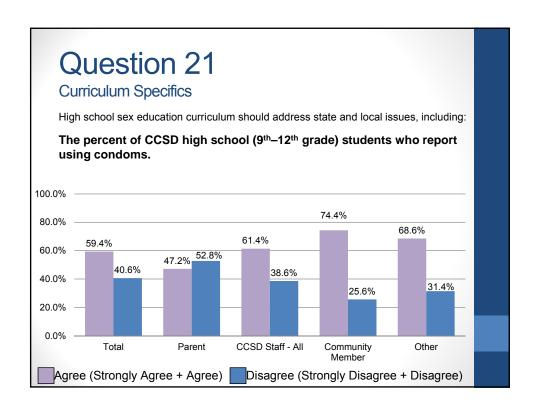


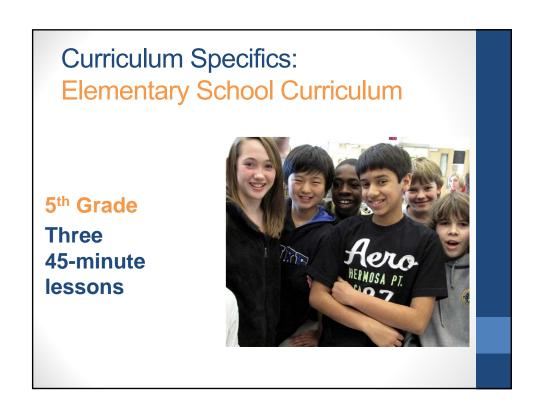


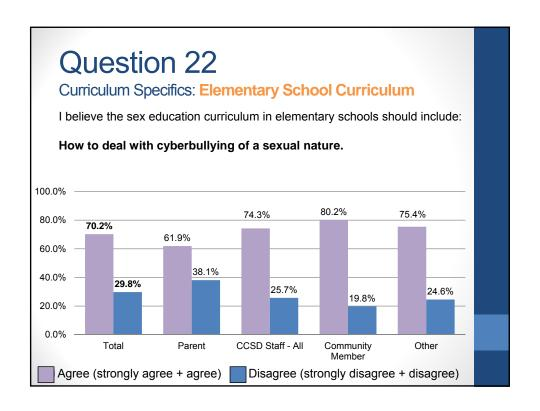


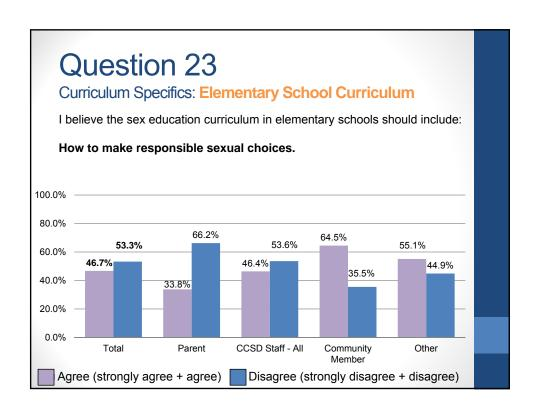


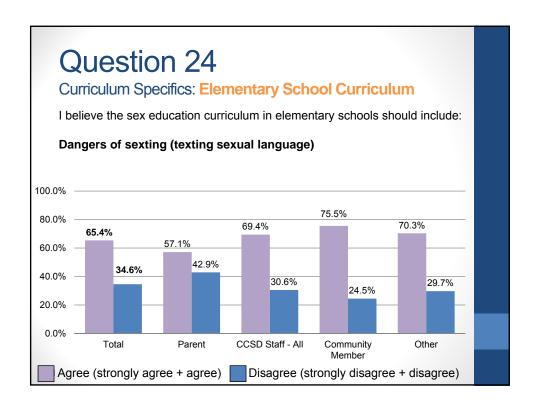


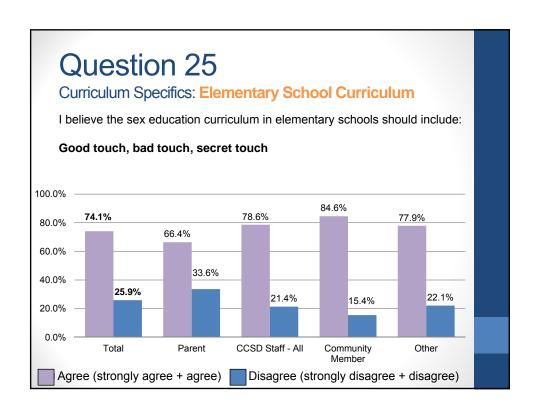


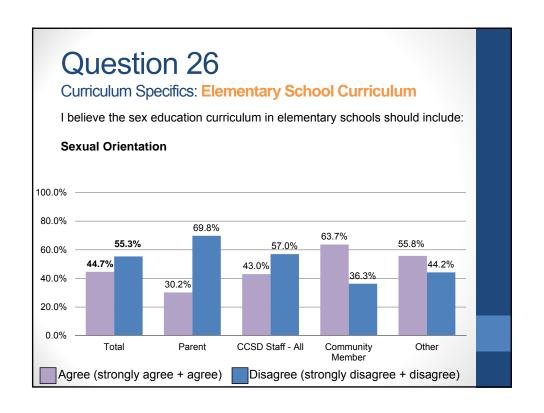


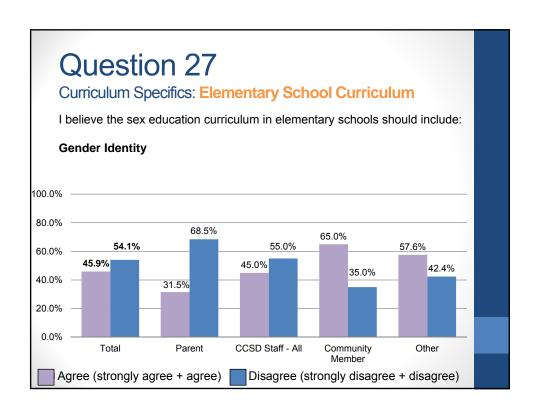


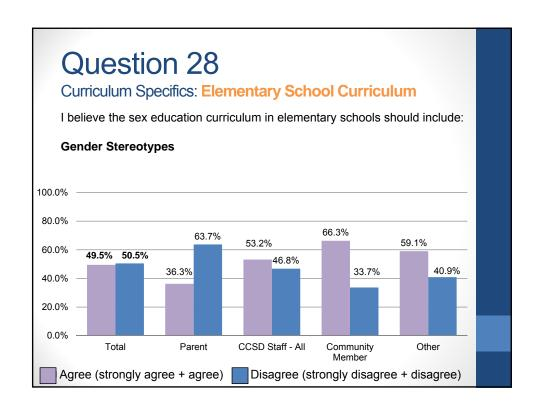


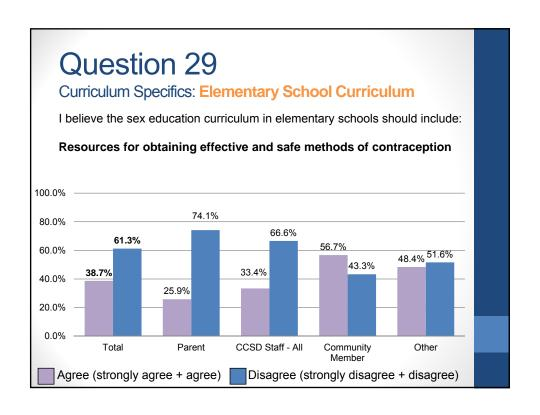


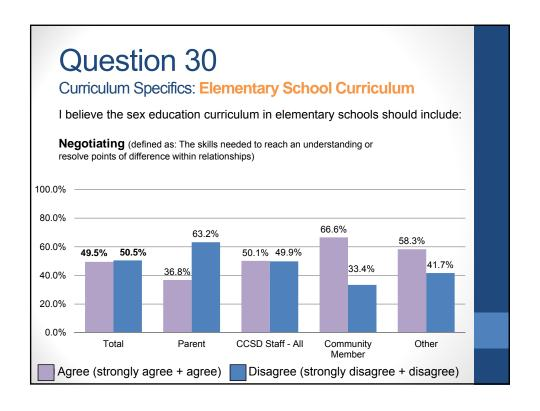


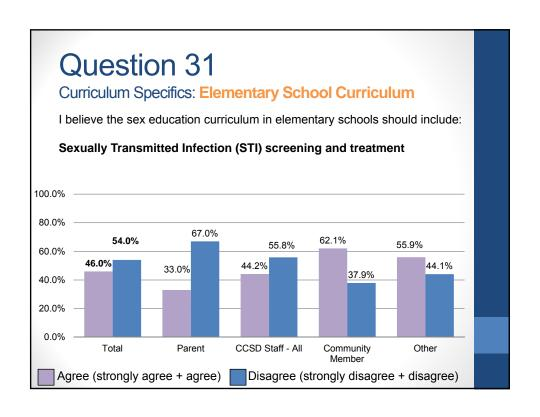


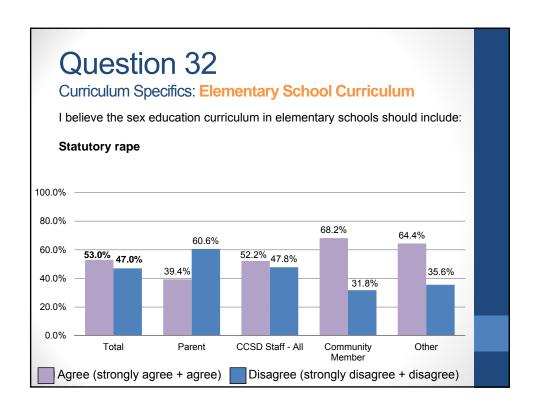


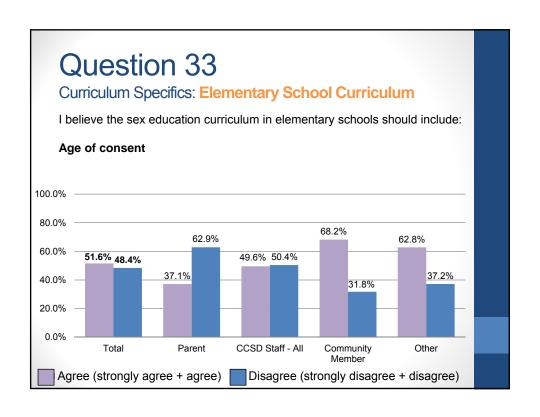


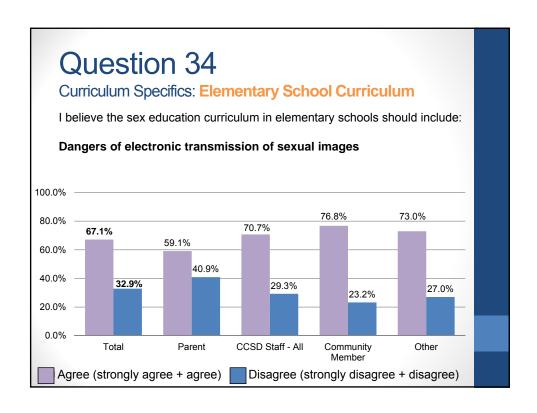


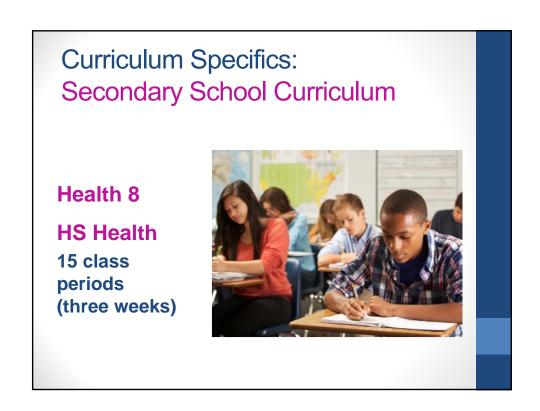


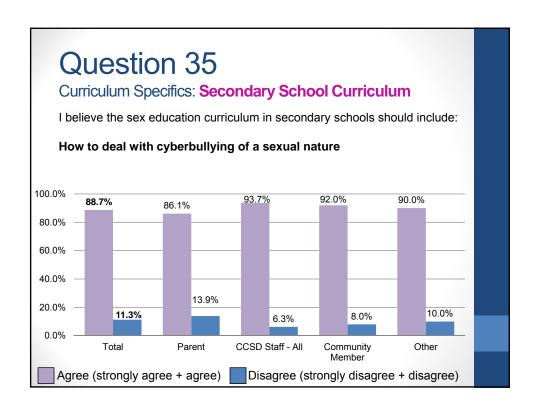


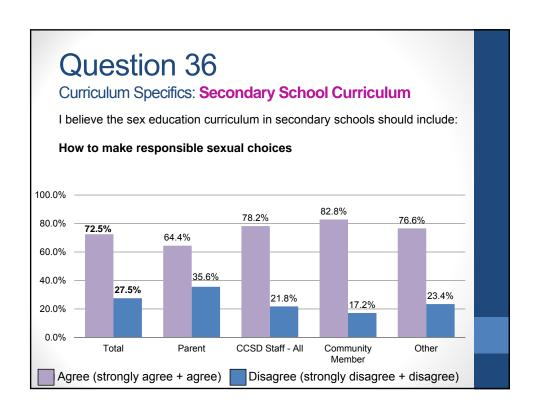


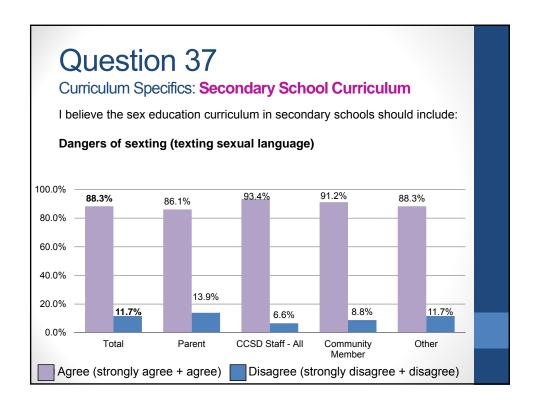


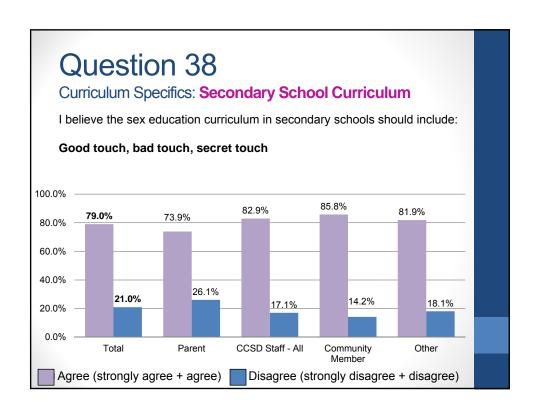


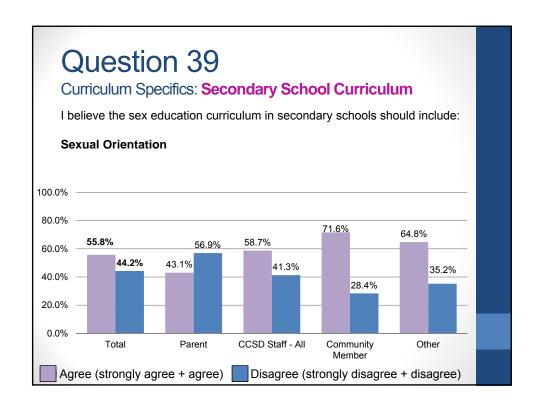


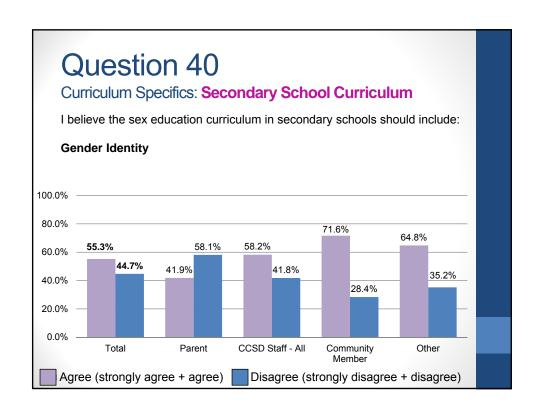


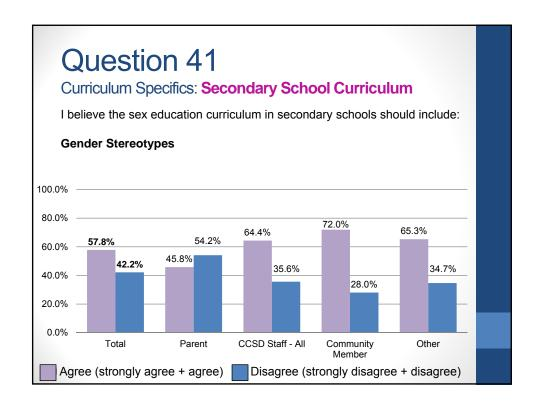


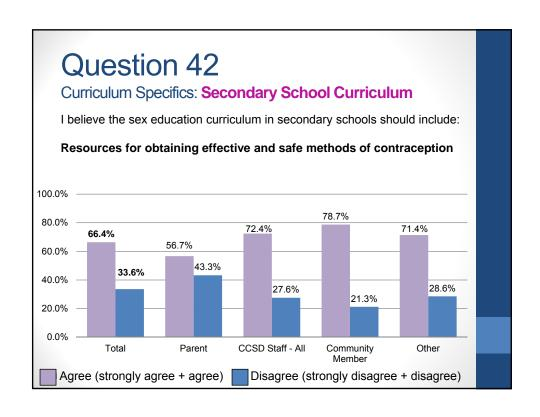


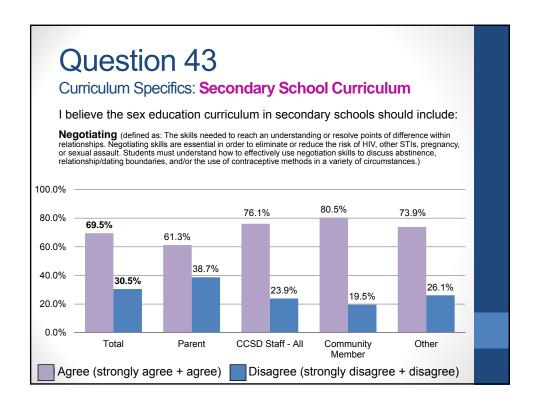


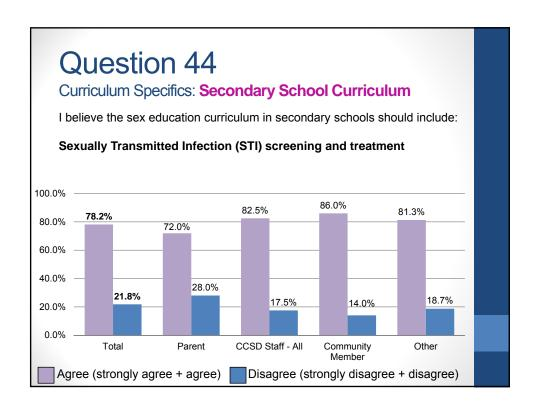


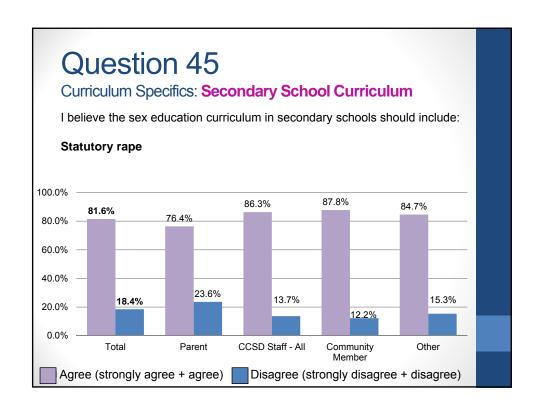


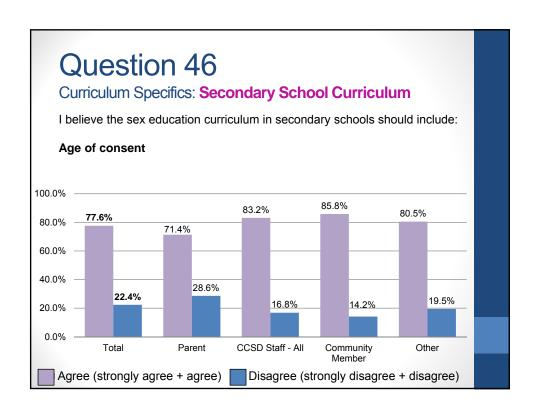


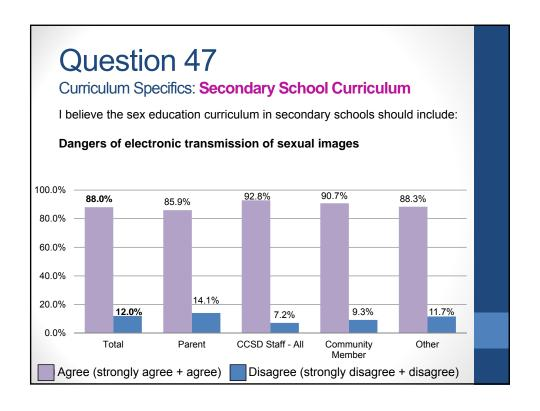


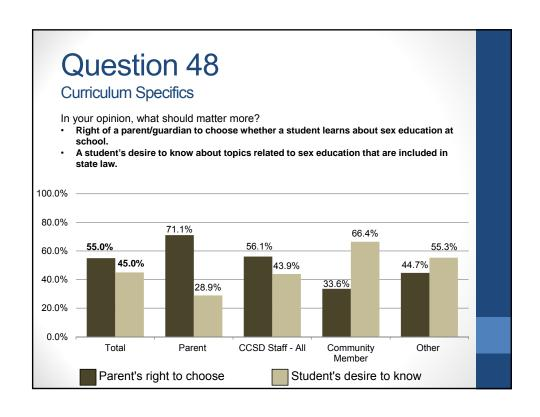












Section 5

Teaching Sex Education

Question 49

Teaching Sex Education

Who is best qualified to teach sex education in school? (Check only one)

- · Licensed classroom teacher
- · School Nurse (RN)
- Medical Doctor (MD)
- Registered Nurse (RN)
- Other community based health educator

For question 49, a programming error occurred and responses were not recorded.

Question 49

Teaching Sex Education

Nevada Revised Statute (State law) 389.065:

"The subjects of the courses may be taught only by a teacher (licensed) or school nurse whose qualifications have been previously approved by the board of trustees."

Injury/Violence Prevention and Safety Topics

The topics of **sexting**, **cyberbullying**, and **sex trafficking** are included within the Nevada Academic Content Standards for 8th Grade Health and High School Health classes under the strand of Injury/Violence Prevention and Safety.

Curriculum Objectives

Health 8: Unintentional Injuries and Violence

- 13.2 The student will define bullying, cyberbullying, sexting, and harassment. [1.8.8, 4.8.1, 4.8.5, 7.8.4]
- 13.3a The student will analyze the effects of bullying, cyberbullying, and harassment on an individual. [1.8.8, 4.8.1, 4.8.2, 7.8.4]
- 13.3b The student will identify ways to protect him/herself from bullying, cyberbullying, and harassment. [1.8.8, 4.8.1, 4.8.5, 7.8.4]
- 13.4 The student will define domestic violence, sexual assault, and human trafficking. [3.8.1]
- 13.5 The student will evaluate the impact domestic violence, sexual assault, and human trafficking has on the individual, family, and society. [3.8.1]
- 13.6 The student will identify ways to protect him/herself from domestic violence, sexual assault, and sex trafficking. [1.8.7, 1.8.8, 4.8.1, 4.8.3, 4.8.5, 7.8.4]

High School Health: Unintentional Injuries and Violence

- 13.2 The student will demonstrate internet safety. [2.12.2, 7.12.5]
- 13.3 The student will understand the consequences of bullying, cyberbullying, and sexting. [1.12.7, 2.12.2, 4.12.1, 7.12.5]
- 13.4 The student will differentiate between domestic violence, sexual assault, and human trafficking.
- 13.5 The student will describe preventative measures that could protect against abusive situations.
- 13.6 The student will list various community resources available to help people who have experienced domestic violence, sexual assault, and/or human trafficking. [1.12.7, 1.12.8, 7.12.5]

Comments from Survey

Comments: Parents

- Student-parent-school relationship:
 - Beliefs, thoughts, and feelings about sex education
- Current curriculum
- Age appropriateness

Comments: CCSD Staff

- Student-parent-school relationship
 - Choice
 - · Making decisions on what to teach
 - What children need to know
- Pregnancy
- Gender

Comments: Community

- Student-parent-school relationship
 - Making decisions on what to teach
 - What children need to know
- Teen pregnancy

Comments: Other

- Student-parent-school relationship
 - Making decisions on what children need to know
- Age appropriateness
- Teen pregnancy
- Sexual orientation
- Gender identity

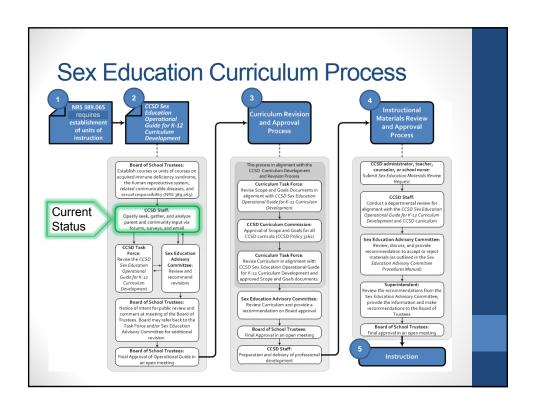
Instructional Design and Professional Learning Instructional Support

Perform Health curriculum audits

Observe classroom instruction of health teachers

Provide teacher and administrator professional learning opportunities regarding health curriculum and instruction

Provide information to parents on the availability of online high school Health course



Sex Education Advisory Committee Meeting

Thursday, February 19, 2015, at 3:30 p.m.
Instructional Design and Professional Learning
3950 S. Pecos-McLeod Rd

Room 143

ccsd.net

Sex Education Curriculum Information

<u>Table 1.</u> Respondent types - by Web and Meeting						
·	Paper	r Surveys	Web Adm	ninistered	То	tal
	Count	Percent Paper	Count	Percent Web	Count	Percent
Staff	11	4.8	356	7.7	367	7.6%
Parent	96	41.9	1841	39.9	1937	40.0%
Community member (with no children attending CCSD)	46	20.1	963	20.9	1009	20.8%
Other	33	14.4	901	19.5	934	19.3%
Multiple responses for identities	20	8.7	463	10.0	483	10.0%
Respondent did not identify	23	10.0	90	2.0	113	2.3%
Total	229	100.0	4614	100.0	4843	100.0%

<u>Table 2.</u> Respondent Language (unduplicated count)		
Language (English or Spanish)	Count	Percent
English Survey	4807	99.3
Spanish Survey	36	.7
Total	4843	100.0

Table 3. Section 1 - Basic Information on Sex Educ	ation																			
		To	tal			Par	ent			CCSD S	Staff - All			Communit	y Member			Otl	ner	
Questions	Ye	es.	N	0	Ye	es	N	0	Ye	es.	N	0	Ye	es	N	0	Y	es	N	0
	Percent	Count	Percent	Count	Percent	Count	Percent	Count	Percent	Count	Percent	Count								
What is your opinion about the following statements	s?																			
I Support current Nevada State law requiring schools to provide sex education.	77.1%	3,655	22.9%	1,086	75.5%	1,655	24.5%	538	76.4%	520	23.6%	161	82.9%	956	17.1%	197	74.7%	810	25.3%	274
I believe CCSD needs to change its sex education curriculum.	52.2%	2,405	47.8%	2,198	37.4%	798	62.6%	1,338	54.9%	367	45.1%	302	70.5%	792	29.5%	332	62.3%	652	37.7%	395
Before beginning this survey, I was aware that:																				
Nevada state law requires schools to provide a sex education course of study.	86.4%	4,136	13.6%	653	86.4%	1,922	13.6%	303	90.4%	619	9.6%	66	88.4%	1,029	11.6%	135	83.5%	912	16.5%	180
Nevada state law requires that sex education courses in public school teach about the human reproductive system, related communicable diseases, sexual responsibility, and AIDS.	82.2%	3,911	17.8%	845	84.0%	1,857	16.0%	354	86.6%	590	13.4%	91	79.8%	924	20.2%	234	80.7%	877	19.3%	210

Table 4. Section 2 - Revisions t	o the Curre	ent CCSD	Sex Educa	tion Curric	culum															
		To	tal			Par	ent			CCSD S	taff - All			Communi	ty Member			Ot	her	
Questions	Strongly Agree	Agree	Disagree	Strongly Disagree	Strongly Agree	Agree	Disagree	Strongly Disagree	Strongly Agree	Agree	Disagree	Strongly Disagree	Strongly Agree	Agree	Disagree	Strongly Disagree	Strongly Agree	Agree	Disagree	Strongly Disagree
What is your opinion about the follow	ing statemen	its?																		
5. Honor parents'/guardians' right to decide if their children participate in sex education.	57.9%	18.6%	12.2%	11.2%	73.7%	15.2%	6.3%	4.7%	58.9%	22.5%	10.3%	8.3%	37.4%	22.0%	19.4%	21.2%	47.2%	19.6%	17.3%	15.9%
Be transparent so the public is aware of all aspects of the decision-making process.	74.6%	22.1%	1.5%	1.7%	81.7%	15.6%	.9%	1.7%	73.8%	22.6%	2.0%	1.6%	67.1%	29.7%	2.0%	1.2%	68.6%	26.3%	2.4%	2.7%
Consider the opinions of CCSD high school (9th-12th grade) students when making decisions about sex education curriculum.	29.8%	33.0%	19.6%	17.5%	22.4%	31.2%	22.8%	23.5%	31.7%	34.4%	17.8%	16.2%	37.5%	36.1%	14.9%	11.5%	37.2%	32.6%	18.0%	12.2%
Consider the opinions of CCSD middle school (6th-8th grade) students when making decisions about sex education curriculum.	20.2%	29.1%	24.1%	26.6%	15.1%	25.0%	25.6%	34.3%	20.3%	31.0%	23.7%	25.0%	25.5%	34.7%	21.4%	18.4%	26.0%	31.4%	23.2%	19.4%
I would be in support of:																				
Halting the revision of current sex education curriculum.	35.5%	15.0%	20.2%	29.4%	45.5%	17.9%	18.0%	18.6%	32.6%	12.2%	24.6%	30.6%	22.1%	10.9%	20.4%	46.6%	29.6%	13.5%	22.7%	34.2%
Updating sex education curriculum to address health issues related to adolescent sexual activity.	43.2%	25.8%	12.5%	18.5%	29.8%	28.9%	16.6%	24.7%	45.2%	27.4%	10.6%	16.8%	60.8%	20.6%	8.0%	10.7%	52.8%	22.2%	10.3%	14.7%
11. Limiting curriculum revisions to topics mandated by state law.	22.8%	26.9%	25.4%	24.8%	29.0%	33.7%	21.6%	15.7%	23.5%	26.9%	26.0%	23.6%	15.5%	17.3%	29.1%	38.1%	18.9%	22.2%	28.0%	30.8%
12. Learning my opinion on sex education topics that state lawmakers are debating.	46.8%	44.6%	4.8%	3.8%	49.2%	41.1%	5.1%	4.6%	42.8%	49.5%	4.7%	3.0%	45.3%	47.1%	4.5%	3.1%	48.0%	45.1%	4.0%	2.9%

CONSIDERATION OF ELEMENTARY-LEVEL (FIFTH GRADE) ITEMS FOR INCLUSION IN HEALTH EDUCATION — GENERAL CONSENSUS Clark County School District - Sex Education Survey Results 2014-2015

Table 5. Section 3 - Parent/G	uardian Pe	rmission:	Questions	13 throug	h 17 - The:	se items a	ddress par	ent/guardi	an permiss	sion for ch	ildren to r	eceive sex	education	in school.						
		To	tal			Par	ent			CCSD	Staff			Communit	y Member			Oth	ner	
Questions	Ye	es	N	0	Ye	es	N	ו	Y€	es	N	0	Yε	es es	N	0	Yε	es	No	0
	Percent	Count	Percent	Count	Percent	Count	Percent	Count	Percent	Count	Percent	Count	Percent	Count	Percent	Count	Percent	Count	Percent	Count
13. In the past, I did permit my children to participate.	89.0%	2,230	11.0%	276	89.5%	1,317	10.5%	154	88.8%	317	11.2%	40	89.7%	373	10.3%	43	85.6%	397	14.4%	67
14. In the past, I would have permitted my children to participate.	86.3%	2,772	13.7%	440	86.6%	1,478	13.4%	229	89.1%	419	10.9%	51	88.1%	591	11.9%	80	82.9%	547	17.1%	113
 Currently, I do permit my children to participate. 	75.7%	1,838	24.3%	590	77.4%	1,249	22.6%	364	77.0%	244	23.0%	73	76.1%	191	23.9%	60	69.9%	321	30.1%	138
Currently, I would permit my children to participate.	76.0%	2,626	24.0%	829	75.6%	1,471	24.4%	475	78.3%	386	21.7%	107	80.6%	504	19.4%	121	73.6%	533	26.4%	191
17. I support the right of parents/guardians to choose whether their children participate.	79.4%	3,549	20.6%	921	89.9%	1,957	10.1%	219	82.8%	525	17.2%	109	63.0%	668	37.0%	393	71.3%	696	28.7%	280

Table 6. Section 3 - Parent/G	uardian Pe	ermission:	Question 1	18 - Opt IN	or Opt OU	T				
Choice	To	tal	Par	ent	CCSD S	taff - All	Comn	nunity	Oth	ner
Choice	Percent	Count	Percent	Count	Percent	Count	Percent	Count	Percent	Count
Opt IN is best*	53.7%	2,510	67.9%	1,500	50.0%	333	33.8%	382	44.9%	473
Opt OUT is best**	46.3%	2,165	32.1%	708	50.0%	333	66.2%	749	55.1%	580

^{*}Parents/guardians should give written consent before students may participate in sex education.

 $[\]hbox{*Students should automatically participate in sex education unless parents/guardians sign a form denying permission.}$

Table 7. Section 4 - Curricula	um Specifi	cs: High S	School sex	education	n curriculu	m should	address s	tate and lo	ocal issues	, includin	g									
		To	otal			Par	ents			CCSD S	taff - All			Comn	nunity			Otl	her	
Questions	Strongly Agree	Agree	Disagree	Strongly Disagree	Strongly Agree	Agree	Disagree	Strongly Disagree	Strongly Agree	Agree	Disagree	Strongly Disagree	Strongly Agree	Agree	Disagree	Strongly Disagree	Strongly Agree	Agree	Disagree	Strongly Disagree
19. The teenage pregnancy rate in Nevada.	54.0%	32.5%	5.4%	8.0%	44.2%	38.6%	6.9%	10.3%	59.5%	28.7%	4.4%	7.5%	68.1%	23.2%	3.8%	4.9%	59.6%	29.1%	4.6%	6.7%
20. The percent of CCSD high school (9th-12th grade) students who report having had sexual intercourse.		21.7%	19.2%	21.6%	25.6%	22.1%	23.7%	28.5%	39.6%	22.5%	17.5%	20.4%	53.2%	21.1%	13.3%	12.4%	46.5%	20.2%	16.1%	17.1%
21. The percent of CCSD high school (9th-12th) students who report using condoms.	38.6%	20.8%	17.7%	22.9%	26.0%	21.2%	22.4%	30.4%	39.9%	21.4%	16.6%	22.0%	54.9%	19.4%	12.5%	13.2%	48.3%	20.2%	13.4%	18.0%

Clark County School District - Sex Education Survey Results 2014-2015 January 22, 2015

Table 8. Section 4 - Curriculun	Specifics E			: i belleve th	e sex educa			emary scho	ois snould i											
Elementary Schools	Charachi	То	tal	Charach	Chambi	Pare	nts	Charach	Character	CCSD S	aff - All	Chamala	Character	Comn	nunity	Charach	Charachi	Oti	ner	Ct
Elementary Schools	Strongly Agree	Agree	Disagree	Strongly Disagree	Strongly Agree	Agree	Disagree	Strongly Disagree	Strongly Agree	Agree	Disagree	Strongly Disagree	Strongly Agree	Agree	Disagree	Strongly Disagree	Strongly Agree	Agree	Disagree	Strongly Disagree
22. How to deal with cyberbullying of a sexual nature.	40.0%	30.2%	10.7%	19.1%	31.4%	30.5%	12.5%	25.6%	41.4%	32.8%	8.9%	16.9%	51.6%	28.6%	7.9%	11.9%	46.7%	28.8%	10.7%	13.8
23. How to make responsible sexual choices.	28.5%	18.2%	18.4%	34.9%	18.9%	14.9%	20.0%	46.2%	24.8%	21.6%	20.4%	33.1%	42.2%	22.3%	15.0%	20.5%	35.7%	19.4%	17.7%	27.2
24. Dangers of sexting (texting sexual anguage).	37.6%	27.8%	12.2%	22.4%	29.7%	27.4%	13.0%	29.9%	41.2%	28.2%	13.0%	17.6%	47.3%	28.2%	10.7%	13.7%	43.3%	27.0%	12.5%	17.2
25. Good touch, bad touch, secret ouch.	48.7%	25.4%	5.9%	20.1%	39.9%	26.5%	6.4%	27.2%	54.3%	24.3%	5.7%	15.7%	60.8%	23.8%	4.2%	11.3%	54.9%	23.0%	6.8%	15.3
26. Sexual orientation	30.0%	14.6%	13.1%	42.3%	18.2%	12.1%	14.5%	55.3%	26.3%	16.7%	15.8%	41.1%	47.2%	16.5%	9.8%	26.5%	39.6%	16.2%	12.4%	31.8
27. Gender identity	30.1%	15.8%	12.1%	42.0%	18.0%	13.5%	13.3%	55.2%	27.0%	18.0%	14.5%	40.5%	47.1%	17.9%	8.5%	26.5%	40.0%	17.6%	10.7%	31.7
28. Gender stereotypes	32.6%	16.9%	12.2%	38.4%	20.6%	15.6%	13.9%	49.9%	32.3%	20.9%	13.2%	33.6%	48.7%	17.7%	8.7%	25.0%	42.4%	16.7%	11.0%	30.0
29. Resources for obtaining effective and safe methods of contraception.	24.1%	14.7%	18.1%	43.2%	14.2%	11.7%	17.4%	56.8%	20.0%	13.4%	24.1%	42.6%	37.3%	19.4%	17.0%	26.3%	31.7%	16.6%	18.3%	33.49
30. Negotiating**	28.6%	20.9%	16.0%	34.5%	18.0%	18.8%	18.1%	45.2%	25.7%	24.4%	18.7%	31.1%	43.1%	23.5%	12.5%	20.9%	37.1%	21.2%	14.5%	27.2
 Sexually Transmitted Infection (STI) screening and treatment. 	28.6%	17.4%	17.8%	36.2%	18.4%	14.6%	18.8%	48.2%	26.5%	17.7%	21.9%	33.9%	40.9%	21.1%	16.0%	22.0%	37.0%	18.9%	16.6%	27.59
32. Statutory rape	33.3%	19.7%	14.9%	32.1%	22.1%	17.3%	16.7%	43.9%	30.1%	22.1%	18.0%	29.8%	47.4%	20.7%	12.7%	19.1%	42.7%	21.7%	13.2%	22.4
33. Age of consent	32.3%	19.3%	14.1%	34.3%	20.7%	16.5%	16.2%	46.7%	29.2%	20.4%	17.9%	32.5%	47.5%	20.7%	12.0%	19.8%	41.4%	21.4%	11.9%	25.39
 Dangers of electronic transmission of sexual images. 	40.8%	26.4%	9.8%	23.1%	31.8%	27.3%	11.1%	29.8%	44.4%	26.4%	8.8%	20.5%	52.5%	24.3%	9.0%	14.2%	46.2%	26.8%	9.0%	18.09
Table 9. Section 4 Curriculum 5	`!fi C	ECOND A DV	COLLOOL I	hallana Aba			!	d	la l al lisa -	l l -										
Table 9. Section 4 Curriculum :	specifics - Si	To		believe the	sex education			uary school	s snould inc	iuae:										
Secondary Schools	Strongly					Pare	nts			CCSD	Staff			Comn	nunity			Otl	ner	
35. How to deal with cyberbullying of a	Agree	Agree	Disagree	Strongly Disagree	Strongly Agree	Agree	nts Disagree	Strongly Disagree	Strongly Agree	Agree	Staff Disagree	Strongly Disagree	Strongly Agree	Comn Agree	nunity Disagree	Strongly Disagree	Strongly Agree	Oti Agree	Disagree	Strongly Disagree
sexual nature.	57.0%	Agree 31.7%	Disagree 3.9%																	
sexual nature. 36. How to make responsible sexual choices.			•	Disagree	Agree	Agree	Disagree	Disagree	Agree	Agree	Disagree	Disagree	Agree	Agree	Disagree	Disagree	Agree	Agree	Disagree	Disagree
36. How to make responsible sexual choices. 37. Dangers of sexting (texting sexual	57.0%	31.7%	3.9%	Disagree 7.4%	Agree 47.9%	Agree 38.2%	Disagree 4.5%	Disagree 9.4%	Agree 63.8%	Agree 29.9%	Disagree 1.5%	Disagree 4.8%	Agree 70.0%	Agree 22.0%	Disagree 2.9%	Disagree 5.1%	Agree 61.0%	Agree 29.0%	Disagree 4.1%	5.9°
36. How to make responsible sexual	57.0% 50.0%	31.7% 22.5%	3.9% 9.6%	7.4% 18.0%	Agree 47.9% 38.5%	Agree 38.2% 26.0%	Disagree 4.5% 11.5%	9.4% 24.0%	Agree 63.8% 55.1%	Agree 29.9% 23.1%	Disagree 1.5% 8.2%	Disagree 4.8% 13.6%	70.0% 66.2%	Agree 22.0% 16.6%	Disagree 2.9% 6.6%	5.1% 10.6%	Agree 61.0% 55.9%	Agree 29.0% 20.7%	Disagree 4.1% 9.4%	Disagree 5.99
36. How to make responsible sexual choices. 37. Dangers of sexting (texting sexual language). 38. Good touch, bad touch, secret	57.0% 50.0% 58.4%	31.7% 22.5% 30.0%	3.9% 9.6% 3.8%	7.4% 18.0% 7.8%	Agree 47.9% 38.5% 50.8%	Agree 38.2% 26.0% 35.3%	Disagree 4.5% 11.5% 4.5%	9.4% 24.0% 9.3%	Agree 63.8% 55.1% 65.8%	29.9% 23.1% 27.6%	Disagree 1.5% 8.2% 2.2%	13.6% 4.4%	70.0% 66.2% 69.3%	Agree 22.0% 16.6% 21.9%	Disagree 2.9% 6.6% 2.6%	5.1% 10.6% 6.1%	61.0% 55.9% 60.9%	29.0% 20.7% 27.4%	Disagree 4.1% 9.4% 4.6%	5.9 ⁶ 14.0 ⁶ 7.1 ⁶ 11.8 ⁶
36. How to make responsible sexual choices. 37. Dangers of sexting (texting sexual anguage). 38. Good fouch, bad touch, secret touch. 39. Sexual orientation	57.0% 50.0% 58.4% 52.2%	31.7% 22.5% 30.0% 26.8%	3.9% 9.6% 3.8% 6.2%	7.4% 18.0% 7.8%	47.9% 38.5% 50.8% 43.0%	Agree 38.2% 26.0% 35.3% 30.8%	11.5% 4.5% 4.5% 6.8%	9.4% 24.0% 9.3%	Agree 63.8% 55.1% 65.8% 56.0%	29.9% 23.1% 27.6% 27.0%	1.5% 8.2% 2.2% 6.1%	13.6% 4.4% 10.9%	70.0% 66.2% 69.3% 64.8%	Agree 22.0% 16.6% 21.9% 20.9%	Disagree 2.9% 6.6% 2.6% 5.0%	5.1% 10.6% 6.1% 9.3%	Agree 61.0% 55.9% 60.9% 58.0%	29.0% 20.7% 27.4% 23.9%	Disagree 4.1% 9.4% 4.6% 6.3%	5.9' 14.0' 7.1' 11.8' 24.7'
36. How to make responsible sexual choices. 37. Dangers of sexting (texting sexual anguage). 38. Good fouch, bad touch, secret ouch. 39. Sexual orientation 40. Gender identity	57.0% 50.0% 58.4% 52.2% 42.5%	31.7% 22.5% 30.0% 26.8% 13.3%	3.9% 9.6% 3.8% 6.2% 11.6%	7.4% 18.0% 7.8% 14.8% 32.7%	47.9% 47.9% 38.5% 50.8% 43.0% 29.0%	Agree 38.2% 26.0% 35.3% 30.8% 14.0%	11.5% 4.5% 4.5% 4.5% 6.8%	9.4% 24.0% 9.3% 19.3% 43.0%	Agree 63.8% 55.1% 65.8% 56.0% 44.4%	29.9% 23.1% 27.6% 27.0%	1.5% 8.2% 2.2% 6.1% 13.6%	13.6% 4.4% 10.9% 27.7%	70.0% 66.2% 69.3% 64.8% 60.9%	Agree 22.0% 16.6% 21.9% 20.9% 10.7%	2.9% 6.6% 2.6% 5.0% 7.9%	5.1% 10.6% 6.1% 9.3% 20.5%	Agree 61.0% 55.9% 60.9% 58.0% 51.3%	29.0% 20.7% 27.4% 23.9% 13.5%	Disagree 4.1% 9.4% 4.6% 6.3% 10.5%	Disagree 5.9° 14.0° 7.1° 11.8° 24.7° 24.7°
36. How to make responsible sexual choices. 37. Dangers of sexting (texting sexual anguage). 38. Good fouch, bad touch, secret touch. 39. Sexual orientation 40. Gender identity 41. Gender stereotypes 42. Resources for obtaining effective	57.0% 50.0% 58.4% 52.2% 42.5% 41.7%	31.7% 22.5% 30.0% 26.8% 13.3%	3.9% 9.6% 3.8% 6.2% 11.6%	7.4% 18.0% 7.8% 14.8% 32.7% 32.9%	Agree 47.9% 38.5% 50.8% 43.0% 29.0% 28.0%	Agree 38.2% 26.0% 35.3% 30.8% 14.0% 13.8%	11.5% 4.5% 4.5% 4.5% 6.8% 14.0%	9.4% 24.0% 9.3% 19.3% 43.0%	Agree 63.8% 55.1% 65.8% 64.4% 43.4%	29.9% 23.1% 27.6% 27.0% 14.3%	1.5% 8.2% 2.2% 6.1% 13.6%	13.6% 4.4% 10.9% 27.7% 28.2%	70.0% 66.2% 69.3% 64.8% 60.9%	Agree 22.0% 16.6% 21.9% 20.9% 10.7% 11.4%	2.9% 6.6% 2.6% 5.0% 7.9% 7.6%	5.1% 10.6% 6.1% 9.3% 20.5%	Agree 61.0% 55.9% 60.9% 58.0% 51.3% 50.8%	29.0% 20.7% 27.4% 23.9% 13.5%	9.4% 9.4% 4.6% 6.3% 10.5%	Disagree 5.9° 14.0° 7.1° 11.8° 24.7° 24.5°
36. How to make responsible sexual choices. 37. Dangers of sextling (textling sexual anguage). 38. Good fouch, bad touch, secret ouch. 39. Sexual orientation 10. Gender identity 11. Gender stereotypes 12. Resources for obtaining effective and safe methods of contraception.	57.0% 50.0% 58.4% 52.2% 42.5% 41.7% 42.4%	31.7% 22.5% 30.0% 26.8% 13.3% 13.6%	3.9% 9.6% 3.8% 6.2% 11.6% 11.9%	7.4% 18.0% 7.8% 14.8% 32.7% 32.9% 30.8%	47.9% 47.9% 38.5% 50.8% 43.0% 29.0% 28.0%	38.2% 26.0% 35.3% 30.8% 14.0% 13.8%	Disagree 4.5% 11.5% 4.5% 4.5% 6.8% 14.0% 14.7% 13.8%	9.4% 24.0% 9.3% 19.3% 43.0% 43.4%	63.8% 55.1% 65.8% 56.0% 44.4% 43.4%	29.9% 23.1% 27.6% 27.0% 14.3% 19.6%	1.5% 8.2% 2.2% 6.1% 13.6% 12.3%	13.6% 13.6% 4.4% 10.9% 27.7% 28.2% 23.3%	Agree' 70.0% 66.2% 69.3% 64.8% 60.9% 60.2% 60.3%	22.0% 16.6% 21.9% 20.9% 10.7% 11.4%	2.9% 6.6% 2.6% 5.0% 7.9% 7.9%	5.1% 10.6% 6.1% 9.3% 20.5% 20.8%	Agree 61.0% 55.9% 60.9% 58.0% 51.3% 50.8%	29.0% 20.7% 27.4% 23.9% 13.5% 14.0%	9.4% 4.6% 4.6% 6.3% 10.5% 10.2%	5.9' 14.0' 7.1' 11.8' 24.7' 24.5' 18.8'
36. How to make responsible sexual choices. 37. Dangers of sexting (texting sexual anguage). 38. Good fouch, bad touch, secret ouch. 39. Sexual orientation 40. Gender identity 41. Gender stereotypes 42. Resources for obtaining effective and safe methods of contraception. 43. Negotiating** 44. Sexually Transmitted Infection (STI)	57.0% 50.0% 58.4% 52.2% 42.5% 41.7% 42.4%	31.7% 22.5% 30.0% 26.8% 13.3% 13.6% 21.0%	3.9% 9.6% 3.8% 6.2% 11.6% 11.9% 10.4%	7.4% 18.0% 7.8% 14.8% 32.7% 32.9% 30.8% 23.2%	47.9% 47.9% 38.5% 50.8% 43.0% 29.0% 28.0% 29.0% 31.8%	38.2% 26.0% 35.3% 30.8% 14.0% 13.8% 24.9%	Disagree 4.5% 11.5% 4.5% 6.8% 14.0% 14.7% 13.8%	9.4% 24.0% 9.3% 19.3% 43.0% 43.4% 40.3%	Agree 63.8% 55.1% 65.8% 56.0% 44.4% 43.4% 44.7% 48.8%	29.9% 23.1% 27.6% 27.0% 14.3% 14.8% 19.6% 23.6%	1.5% 8.2% 2.2% 6.1% 13.6% 12.3% 8.6%	Disagree 4.8% 13.6% 4.4% 10.9% 27.7% 28.2% 19.0%	70.0% 66.2% 69.3% 64.8% 60.2% 60.2% 60.3%	Agree 22.0% 16.6% 21.9% 20.9% 10.7% 11.4% 14.8%	Disagree 2.9% 6.6% 2.6% 5.0% 7.9% 7.6% 7.0%	Disagree 5.1% 10.6% 6.1% 9.3% 20.5% 20.8% 14.3%	Agree 61.0% 55.9% 60.9% 58.0% 51.3% 53.9%	29.0% 20.7% 27.4% 23.9% 13.5% 14.0% 17.5%	Disagree 4.1% 9.4% 4.6% 6.3% 10.5% 10.6% 9.8%	5.99 14.00 7.11 11.89 24.77 24.57 18.89
36. How to make responsible sexual choices. 37. Dangers of sextling (textling sexual language). 38. Good touch, bad touch, secret touch.	57.0% 50.0% 58.4% 52.2% 42.5% 41.7% 42.4% 45.6%	31.7% 22.5% 30.0% 26.8% 13.3% 13.6% 15.5% 21.0%	3.9% 9.6% 3.8% 6.2% 11.6% 11.3% 10.4% 9.2%	7.4% 18.0% 7.8% 14.8% 32.7% 32.9% 30.8% 23.2% 21.3%	Agree 47.9% 38.5% 50.8% 43.0% 29.0% 29.0% 31.8% 32.5%	Agree 38.2% 26.0% 35.3% 30.8% 14.0% 13.8% 24.9% 28.7%	Disagree 4.5% 11.5% 4.5% 6.8% 14.0% 13.8% 13.0% 10.8%	Disagree 9.4% 24.0% 9.3% 19.3% 43.0% 43.4% 40.3% 27.9%	Agree 63.8% 55.1% 65.8% 56.0% 44.4% 43.4% 44.7% 48.8% 49.7%	29.9% 23.1% 27.6% 27.0% 14.3% 19.6% 23.6% 26.4%	1.5% 8.2% 2.2% 6.1% 13.6% 12.3% 8.6% 7.0%	Disagree 4.8% 13.6% 4.4% 10.9% 27.7% 28.2% 23.3% 19.0%	70.0% 66.2% 69.3% 64.8% 60.9% 60.2% 63.3% 63.1%	Agree 22.0% 16.6% 21.9% 20.9% 10.7% 11.4% 11.7% 14.8% 17.4%	Disagree 2.9% 6.6% 2.6% 5.0% 7.9% 7.6% 6.7%	Disagree 5.1% 10.6% 6.1% 9.3% 20.5% 20.8% 20.2% 14.3%	Agree 61.0% 55.9% 60.9% 58.0% 51.3% 50.8% 51.3% 53.9%	29.0% 20.7% 27.4% 23.9% 13.5% 14.0% 17.5% 20.2%	Disagree 4.1% 9.4% 4.6% 6.3% 10.5% 10.6% 9.8% 9.5%	5.9° 14.0° 7.1°

67.3%

25.5%

1.8%

5.4%

71.7%

19.0%

2.4%

6.9%

62.9%

25.4%

3.4%

47. Dangers of electronic transmission of sexual images.

60.4%

27.6%

8.6%

53.2%

32.7%

4.4%

9.7%

Table 10. Section 4 - Question 48: In your opinion, w	vhat should	matter mo	re?							
48. In your opinion, what should matter more?	To	tal	Pare	ents	CCSD S	taff - All	Comn	nunity	Oth	ier
46. III your opinion, what should matter more:	Percent	Count	Percent	Count	Percent	Count	Percent	Count	Percent	Count
Student's desire to know	45.0%	2,124	28.9%	640	43.9%	299	66.4%	774	55.3%	600
Parent's right to choose	55.0%	2,621	71.1%	1,574	56.1%	382	33.6%	391	44.7%	485

<u>Table 11.</u> Section 4 - Question 49: For question 49, 49. Who is most qualified to teach sex education in schools?		otal	1	ents		staff - All	Comn	nunity	Oth	her
49. WHO IS MOST qualified to teach sex education in schools?	Percent	Count	Percent	Count	Percent	Count	Percent	Count	Percent	Count
Licensed classroom teacher										
School nurse (RN)										
Medical doctor (MD)										
Registered Nurse (RN)										
Other community health based educator										

Clark County School District Secondary Sex Education Survey Results

Survey Topics to Possibly Include in CCSD Sex Education Curriculum	Percentage of Total Respondents (Parents, Community Members, CCSD Staff, and Other) Agreeing with the Survey Topic	Percentage of Parent Respondents Agreeing with the Survey Topic	Percentage of CCSD Staff – All Respondents Agreeing with the Survey Topic	Percentage of Community Respondents Agreeing with the Survey Topic	Percentage of Other Respondents Agreeing with the Survey Topic
The following topics are currently cover	ed in CCSD health cur	riculum in Grade 8 an	d HS:		
35. How to deal with cyberbullying of a sexual nature Unintentional Injuries and Violence Unit	88.7	86.1	93.7	92.0	90.0
36. How to make responsible sexual choices Sex Education Unit	72.5	64.4	78.2	82.8	76.6
37. Dangers of sexting (texting sexual language) Unintentional Injuries and Violence Unit	88.3	86.1	93.4	91.2	88.3
38. Good touch, bad touch, secret touch Unintentional Injuries and Violence Unit	79.0	73.9	82.9	85.8	81.9
44. Sexually transmitted infection (STI) screening and treatment Sex Education Unit	78.2	72.0	82.5	86.0	81.3
47. Dangers of electronic transmission of sexual images Unintentional Injuries and Violence Unit Sex Education Unit	88.0	85.9	92.8	90.7	88.3
The following topics are NOT currently of	covered in CCSD healt	h curriculum in Grade	8 and HS:		
39. Sexual orientation	55.8	43.1	58.7	71.6	64.8
40. Gender identity	55.3	41.9	58.2	71.6	64.8
41. Gender stereotypes	57.8	45.8	64.4	72.0	65.3
42. Resources for obtaining effective and safe methods of contraception	66.4	56.7	72.4	78.7	71.4
43. Negotiating	69.5	61.3	76.1	80.5	73.9
45. Statutory rape (statutory sexual seduction)	81.6	76.4	86.3	87.8	84.7
46. Age of consent	77.6	71.4	83.2	85.8	80.5

Clark County School District Elementary Sex Education Survey Results

Survey Topics to Possibly Include in CCSD Sex Education Curriculum	Percentage of Total Respondents (Parents, Community Members, CCSD Staff, and Other) Agreeing with the Survey Topic	Percentage of Parent Respondents Agreeing with the Survey Topic	Percentage of CCSD Staff – All Respondents Agreeing with the Survey Topic	Percentage of Community Respondents Agreeing with the Survey Topic	Percentage of Other Respondents Agreeing with the Survey Topic
The following topics are currently c	overed in CCSD heal	th curriculum in Gra	ide 5:		
25. Good touch, bad touch, secret touch Injury/Violence Prevention and Safety Unit	74.1	66.4	78.6	84.6	77.9
The following topics are NOT curren	ntly covered in CCSD	health curriculum i	n Grade 5:		
22. How to deal with cyberbullying of a sexual nature	70.2	61.9	74.3	80.2	75.4
23. How to make responsible sexual choices	46.7	33.8	46.4	64.5	55.1
24. Dangers of sexting (texting sexual language)	65.4	57.1	69.4	75.5	70.3
26. Sexual orientation	44.7	30.2	43.0	63.7	55.8
27. Gender identity	45.9	31.5	45.0	65.0	57.6
28. Gender stereotypes	49.5	36.3	53.2	66.3	59.1
29. Resources for obtaining effective and safe methods of contraception	38.7	25.9	33.4	56.7	48.4
30. Negotiating	49.5	36.8	50.1	66.6	58.3
31. Sexually transmitted infection (STI) screening and treatment	46.0	33.0	44.2	62.1	55.9
32. Statutory rape (statutory sexual seduction)	53.0	39.4	52.2	68.2	64.4
33. Age of consent	51.6	37.1	49.6	68.2	62.8
34. Dangers of electronic transmission of sexual images	67.1	59.1	70.7	76.8	73.0

